# The Role of Excipients in Liquisolid Technology

Shaveta Sharma Department of Pharmacy, Chandigarh College of Pharmacy, Landran Email Id: <u>shaveta.ccp@cgc.edu.in</u>

Abstract: This article gives criteria for choosing excipients in liquisolid technology. Liquisolid technology is applicable for non polar drugs by converting drug solution into dry free flowing powder. Patient compliance is more in oral route of administration .Numerous techniques like solid dispersion, micronisation, lyophilisation co-grinding, coprecipitation, complexation and nanotechnology are used to increase aqueous solubility Solid dispersion having stability issues while micronization and complexation can cause agglomeration. In Nanotechnology, high cost involved in sophicticated instruments. Liquisolid technology is considered to be one of the best technique to to overcome solubility, dissolution and bioavailability. It convert drug solution into dry free flowing powder. This technique is simple manufacturing process with low production cost. In vitro release is enhanced by using this technology. There is significant role of excipients in this novel technique to get effective release of drug. Associated problems of BCS class II and IV is mostly solved in respect to solubility. Especially carrier with high specific surface area gives good results in overcoming all challenges. Carriers such as Lactose, Starch, Avicel pH101, Fujacilin, Neusilin , each having specific properties in release of drug. Among all mostly used carriers are Avicel, Fujacilin and Neusilin as with highest Specific Surface Area (SSA) than others. PVP and SSG is considered best disintegrating agent as having good swelling property and flow property as Polyvinypyrrolidine can be used in high dose drugs. With large SSA and high adsorptive property Neusilin, Aerosil, PVP as carrier, coating material and disintegrating agent are considered perfect excipients in liquisolid technology

Indexed Terms- Solubility, Non volatile solvent, Carrier, Coating materials

## I. INTRODUCTION

Liquisolid compact technique can be defined as the formulation that is formed by conversion of drug suspension into compressible non sticky and dry powder mixtures. Spireas et al. proposed that porous particles have high absorption properties which can be used as coating materials like starch, cellulose. That is used to make a layer on the carrier material which decrease the inter-particulate friction.Hence, they should be very fine and highly absorptive silica powders.[1] Sodium Starch , Polyvinylpyrrolidine are good Glycolate(SSG) and disintegrants with swelling properties and good flowability...Many drugs belong to BCS Class II and IV. This Novel technology helps to solve their challenges. The drug is being dissolved in non volatile solvent then binary mixture of carrier and coating material in different ratio added in liquid mixture till angle of slide comes 33 °Large SSA and high adsorptive propertie delivers good flow properties.[2]

### A. Mechanism of action

i) Increasing wettability: Wettability of liquid solid particles can be improved by the liquid vehicle which act as surfactant.The wettability of such systems has been demonstrated by measuring their water rising times and contact angles.

b) Increasing surface area : Drug's surface area is more (as drug in molecular dispersed state) than the drug particles in the direct compressible tablets.

c) Increasing drug's aqueous solubility: At the solid – liquid interface the concentration of liquid carrier could be enoughtoincrease aqueous solubility.[3,4]Mechanism is shown in Figure 1

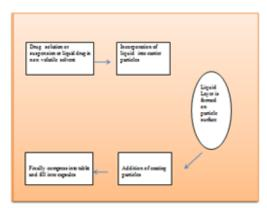


Figure1. Mechanism of Liquisolid Technology

### B. Method of Preparation including steps are:

1. Drug solution or suspension is prepared with help of non volatile solvent

2. By using suitable carrier liquid is incorporated into drug

3. Liquid layer is formed on surface of particles due to saturation of carrier with liquid

4. With addition of coating particles wet turns into dry surface.

5. Disintegrant are essential to add if silicates are used.

The drug is being dissolved in non volatile solvent then binary mixture of carrier and coating material in different ratio added in liquid mixture till angle of slide comes 33° [5]°The major advantages of Liquisolid technology is its low cost and simple manufacturing process and having great potential in industrial application. While limitation is that it works only in low dose lipophyllicdrugs .Excipients play vital role in pre and postcompression properties. As in NebivololHydochlorideFujacilin have great impact on In Vitro Release[6]Compatability of excipients between each other and with drug is very necessary in each novel formulation. Type of excipients shown in Figure 2.

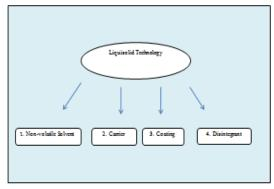


Figure 2. Type of excipients shown

There should be maximum solubility of drug in non volatile solvent.[7] Higher amounts of excipients needed in high dose drugs which ultimately increase tablet weight is major limitation.[8]

## C. Excipients Selection

Non-volatile Solvent

- 1) Non-toxic
- 2) High boiling point,
- 3) Good solubilization power
- 4) Good binding ability.[9]

Maximum solubility of drug in solvent decrease the tablet weight. Enhanced dissolution rate in molecularly diffused drug.[10] Stability of API depends on appropriate selection of vehicle.[11] Excipients are a different gathering of materials with a wide reach in their properties. They are utilized in various items to give various functionalities, contingent over certain applications.[12]

Glycols : Polyethylene Glycol, Propylene glycol (PG), Oils : Olive oil, Castor oil, Soyabean oil, Liquid Paraffin, Glycerin,

Polysorbate : Tween 20 and 80 are most used solvents from this class.

Carrier Material include :

Avicel pH 101

Fujicalin (Dibasic Calcium Phosphate)

Neusilin (Magnesium aluminometa silicate),

Eudragit RL and RS,

Lactose,

Xanthamgum, ethyl cellulose

Methyl cellulose.

Carrier is selected mainly on basis of specific surface area as in order Neusilin  $(300m^2/g) > Calcium Silicate (290 m^2/g) >Fujacilin (40 m^2/g) >Avicel(1.18 m^2/g) >Lactose$ 

 $(0.35 \text{ m}^2/\text{g})$ Flowability and compressibility parameteris are evaluated after liquisolid powder is formed.

**Liquid Loading Factor**  $(L_f)$  is refers to the fraction of weight of non-volatile solvent to carrier material

$$L_{f} = W/Q \tag{1}$$

W: weight of non-volatile Solvent

Q: weight ofcarrier material

Flow Properties such as Angle of slide Angle of Repose Bulk density Tapped density Carr's index and Hausner's ratioshould be evaluated The standard values are tabulated in Table 1

TABLE 1. OPTIMUM FLOW PARAMETERS VALUES

S. No	Parameters	Values
1	Angle of Slide	33°
2	Angle of Repose	25°-30°
3	Carr's Index	5 -15%
4	Hausner's ratio	1.25

FourierTransform Infrared spectroscopy It is used to check compatibility of drug with excipients X-Ray Diffraction (XRD) and Scanning Electron Microscopy (SEM)are considered for crystallinity of the drug. Xraydiffractometer is used to check nature of particle.

Most Commonly Used Carrier Materials are

Lactose, Microcrystalline Cellulose Dibasic Calcium Phosphate(Fujicalin):

Silicates:Calcium Silicate (Fluorite):Magnesium Aluminometasilicate (Neusilin):

Bioavailability and stability is enhanced by using these carriers.[13-19]Mainly carriers used are tabulated in Table 2

S. No	Carriers	SSA
		m²/g
1	Lactose	0.35
2	Avicel pH 101	1.18
3	Fujicalin	40
4	Neusilin US2	300
5	Calcium Silica	290

TABLE 2. GENERAL PROPERTIES OF THESE CARRIERS

Coating Material

It helps to make a layer on the carrier material 1 which tends to decrease the inter-particulate friction

Coating materials are:

Colloidal Silica (Aerosil200),

HPMC-E4M, Silicon dioxide,

Neusilin(Magnesium Aluminum meta silicate)

Specific Surface Area of coating materials are tabulated in Table 3

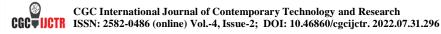


TABLE 3. MAJOR COATING MATERIAL WITH THEIR SPECIFIC SURFACE AREA

S. No	Coating Material	Specific Surface Area m <sup>2</sup> /g
1	Aerosil 200 (Hydrophilic Fumed Silica)	220
2	Neusilin (Amorphous Alumino- metasilicate)	44-250
3.	Syloid (Amorphous Silicon dioxide	220
4.	Can–o-sil (Untreated fumed silica)	312

Disintegrants

They include Explotab, Croscarmellose Sodium, Pregelatinized Starch Polyvinyl Pyrrolidone(PVP) Sodium Starch Glycolate (SSG) They have property of go

They have property of good flowability and strong swelling Excipients play important role in increasing drug solubility as well as feasible alternative to conventional dosage forms.[20]All excipients can be used in liquisolid technology are tabulated in Table .4

**TABLE 4.**LIST OF DRUGS FORMING LIQUISOLIDCOMPACTS WITH VARIOUS EXCIPIENTS

Drug	Carrier	Coating	Non
			Volatile
			solvent
Efavirenz[21]	Neusilin + Corn	Aerosil 200	Transcutol
	Starch		-HP
Glyburide[221	Neusilin US 2	Aerosil	2-
			Pyrolidine
Albendazole[23	Neusilin	Aerosil	PEG 400
	1000 1100	<i>a</i>	<b>DEG</b> 100
Ritonavir[24]	MCC pH 102	Crosspovido	PEG 400
		ne	
Chlorpromazin	Avicel pH 200	Neusilin	PEG 400
e[25]		US2	
Olanzapine[26]	Avicel PH 102	Aerosil 200	Tween 80
			, PG
Acyclovir[27]	MCC pH 102	Syloid XDP	Tween 60
Carbamazepine	Fujicalin,Neucil	Neusilin	PEG 200
[28]	in, Avicel pH	,Aerosil 200	
	102		
Atorvastatin	PEG 400	Avicel pH	Aerosil
[29]		101,102	
		Neusilin	

### II. CONCLUSION

Liquisolid technology benefits attained by using exact suitable excipients.Drugs, particularly belongs to BCS Class II and IV tends to have low aqueous solubility, Hence, they are formulated as liquisolid compacts so as to improve their solubility and ultimately improves their bioavailability.This article proves excipient plays important role in overcoming all challenges.

#### REFERENCES

- Ngiik T, Elkordy A. "Effects of Liquisolid Formulations on dissolution of Naproxen" Europeon Journal of Pharmaceutics and Biopharmaceutics 73: pp. 373-384. 2009
- [2] Bindu MB, Kusum B et al., "Novel Strategies for Poorly Water-Soluble Drugs" International Journal of Pharmaceutical Sciences: Review and Research 4. 3, pp 1-5. 2010
- [3] Lu M 1, Xing H 1, Jiang J 1, Chen X 1, Yang T 2, Wang D 1, Ding P1.(2017) Liquisolid technique and its application in Pharmaceutics. Asian Journal of Pharmaceutical Sciences,12(2),115-123.https://doi.org/10.1016/j.ajps.2016.09.007
- [4] Rakesh P. Patel, Jagrut H. et al, Formulation Development and Optimization of CefditorenPivoxil Dispersible Tablet, International Journal of Current Pharmaceutical Research 2.1,pp 20-25. 2010
- [5] Shaveta Sharma, Divya Sharma, Jyoti Singh (2021), A Short Review on Application of Liquisolid Technology. CGCIJCTR 4(1), 276-279.
- [6] Ramya Shri Sura, CVS SubrahyamanShyam Sunder Rachamalla.(2022) Design and evaluation of liquisolid compacts of nebivolol hydrochloride. International Journal of Applied Pharmaceutics14(2), 293-307.
- [7] Nagabandi V. K., Ramarao T. and. Jayaveera K. N.( 2011) Liquisolid compacts: A novel approach to enhance bioavailability of poorly soluble drugs. International journal of Pharmacy and Biological Sciences,1(3), 89–102.
- [8] ElkhodairyA. K. ,Samy M W. (2012) Optimization and evaluation of micromeritic and releaseproperties of high dose flutamideliquisolid systems. Letters in drug design and discovery,9(3),336–344. https://doi.org/10.2174/157018012799129873
- [9] http://repositorytnmgrmu.ac.in/10596/1/260118518zameer.pdf
- [10] Elkordy AA, Tan XN, Essa EA. (2013) Spironolactone release fromliquisolid formulations prepared with Capryol<sup>™</sup> 90, Solutol®HS-15 and Kollicoat® SR 30 D as non-volatile liquid vehicles. Europeon Journal of Pharmaceutics and Biopharmaceutics ,83(2),203–223 https://doi.org/10.1016/j.ejpb.2012.08.004.
- [11] Ashokbhai M. K ,Seresiya T. (2015) Formulation,Optimization and Evaluation of Liquisolid Tablet containing Tadalafil. International Journal of Pharmaceutical Sciences and Research, 6(6), 991-1001
- [12] Shaveta Sharma\*, Teenu Sharma, Mahak Deep, Ashima Sharma(2021) Techniques to Determine Powder Flow Properties CGC IJCTR, 3(2),1-6
- [13] Pandal S\*, Varaprasad2R (2017) Liquisolid technique: a novel approach for dosage form design International Journal of Applied Parmaceutics , 9(3), 8-14. https://doi.org/10.22159/ijap.2017v9i3.18698
- [14] Vranikova Β, GajdziokJ, Vetchy D. (2015)Determination of flowable liquid retention potential of aluminimetasilicate carrier for Liquisolid systems Pharmaceutical. preparations, Development and -844. Technology, 20 (7) 839 https://doi.org/10.3109/10837450.2014.926921

- [15] Maclean, J.; Medina, C.; Daurio, D.; Alvarez-Nunez, F.; Jona, J.; Munson, E.; Nagapudi, K. (2011) Manufacture and performance evaluation of a stable amorphous complex of an acidic drug molecule and neusilin. Journal of Pharmaceutical Sciences, 100(8), 3332–3344. https://doi.org/10.1002/jps.22583
- [16] Kamel, R.; Basha, M.(2013) Preparation and in vitro evaluation of rutin nanostructured liquisolid delivery system. Bulletin Faculty of Pharmacy, Cairo University, 51, 261–272. https://doi.org/10.1016%2Fj.bfopcu.2013.08.002
- [17] Gupta, M.K.; Tseng, Y.-C.; Goldman, D.; Bogner, R.H. (2002) Hydrogen bonding with adsorbent during storage governs drug dissolution from solid-dispersion granules. Pharmaceutical Research, 19(11) 1663–1672. . https://doi.org/10.1023/a:1020905412654
- [18] Gupta, M.K.; Goldman, D.; Bogner, R.H.; Tseng, Y.-C. (2001) Enhanced drug dissolution and bulk properties of solid dispersionsgranulated with a surface adsorbent. Pharmaceutical. Development and Technology; 6(4), 563–572. https://doi.org/10.1081/pdt-120000294
- [19] Gupta, M.K.; Vanwert, A.; Bogner, R.H.(2003) Formation of physically stable amorphous drugs by milling with neusilin. Journal of Pharmaceutical Sciences, 92 (3)536–551. https://doi.org/10.1002/jps.10308
- [20] P\* Kaushik, AS2 Mittal, S 2 Kumar, D 3Tomar and A 4 Mishra et al., "Study the Effect of Liquid Solid Compact Technology on Drug's Pharmacokinetic and PharmacodynamicBehaviour," International Journal of Pharma and BiosceiencesTM, 11,no. 1,pp. 61-67, 2021
- [21] Jaydip B, Dhaval M, Soniwala M M, Chavda J.(2020) Formulation and optimization of liquisolidcompact for improving the dissolution profile of efavirenz by using DoE approach. Saudi Pharmaceutical Journal,28(6), 737–745. https://doi.org/10.1016/j.jsps.2020.04.016
- [22] Cirri M 1 ,Mura P 1,\* , Valleri M 2 and Brunetti L (2020).Development and Characterization of Liquisolid Tablets Based on Mesoporous Clays or Silicas for Improving Glyburide Dissolution,Pharmaceutics., 12(6),503 . https://doi.org/10.3390/pharmaceutics12060503
- [23] Shete A 1 \* ,Salunkhe A2 , Yadav A 3 , SakhareS 3 Doijad R. (2019) Neusilin based liquisolid compacts of albendazole: Design, development, characterization and in vitro anthelmintic activity Journal of Research in Pharmacy , 23(3): 441-456. https://doi.org/10.12991/jrp.2019.151
- [24] Espíndola B.D a ,Beringhs A R b , Sonaglio D a , Stulzer H.K, Silva M.A.S a , Ferraz H.G c ,PezziniB.R a,↑ (2019) Liquisolid pellets: A pharmaceutical technology strategy to improve the dissolution rate of ritonavir,Saudi Pharmaceutical Journal, 27: 702-712..https://doi.org/10.1016/j.jsps.2019.04.005
- [25] Patel H\*, Gupta N, Pandey S and . Ranch K (2019) Development of Liquisolid Tablet of Chlorpromazine using 32 full factorial design. Indian Journal of Pharmaceutical Sciences, 81(6):1107-1114. https://doi.org/10.36468/pharmaceutical-sciences.609
- [26] Korni R\*, Voodikala S (2018) Liquisolid Technique: An Approach to Enhance the Dissolution Rate of Olanzapine. Indian Journal of Pharmaceutical Sciences,; 80(6):1003-1010. https:/.org/10.4172/pharmaceuticalsciences.1000450

- [27] Hazemba K.M, JyotiJ, Wadhwa S\*, Som S, mohanta S, Yadav A.K, Kumar B, Garg V, Sharma D.S,Khursheed R, Gulati M, Singh S.K (2018) Influence of formulation parameters on dissolution rate enhancement of acyclovir using liquisolidformulation,Asian.Jounal of Pharmaceutical Clinical Research,11(14):36-40. https://doi.org/10.22159/ajpcr.2018.v11s2.28537
- [28] DiasR.J, Mali K.K\*, Ghorpade V.S, Havaldar V.D, Mohite V.R (2017) Formulation and Evaluation of Carbamazepine Liquisolid Compacts Using Novel Carriers, Indian Journal of Pharmaceutical Education and Research, 51(2S):S69-S78. https://doi.org/10.5530/ijper.51.2s.52
- [29] Y N\*, Windriyati , M. Badriyah, D A Kusumaningtyas and R.L Riesmalia, (2020)" Liquisolid Tablets Formulation of Atorvastatin Calcium Using Polyethylene Glycol 400 as Solvent and Some Carrier Materials," Indonesian J Pharm., 31(4), 305-311